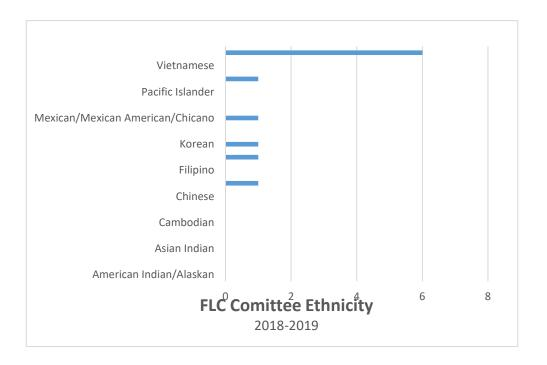
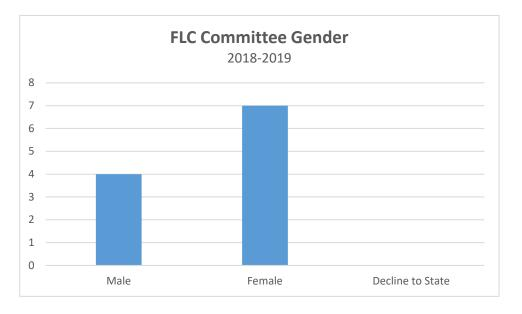
Committee Ethnicity	Total
American Indian/Alaskan	0
Asian	0
Asian Indian	0
Black/African American	0
Cambodian	0
Central American	0
Chinese	0
Declined to State	1
Filipino	0
Japanese	1
Korean	1
Laotian	0
Mexican/Mexican American/Chicano	1
Other	0
Pacific Islander	0
South American	1
Vietnamese	0
White	6

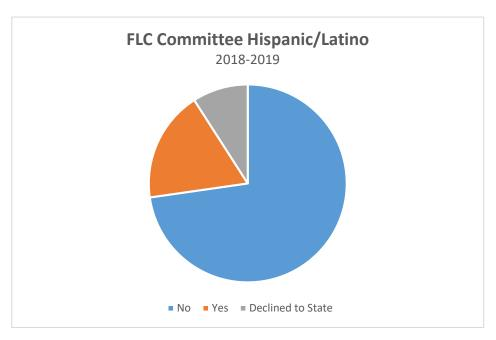
Committee Hispanic/Latino	Total
No	8
Yes	2
Declined to State	1

Committee Gender	Total
Male	4
Female	7
Decline to State	0

Committee Participation	Total
One Time	2
Two Times	7
Three Times	2
Four Times	0
Five Times	0
Six Times	0
Seven Times	0
Eight Times	0







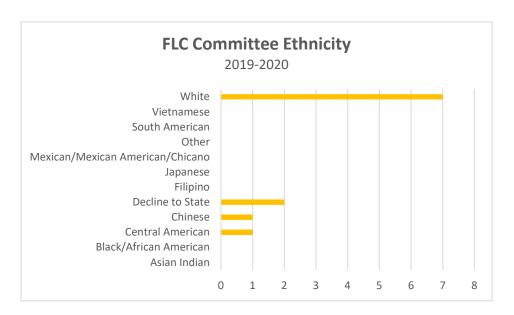


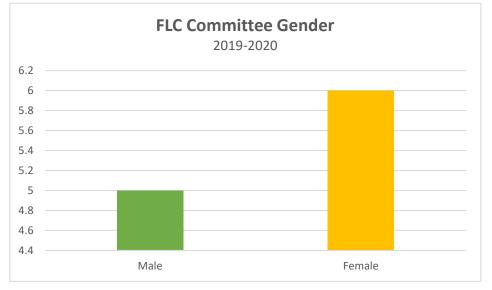
Committee Ethnicity	Total
Asian Indian	0
Black/African American	0
Central American	1
Chinese	1
Decline to State	2
Filipino	0
Japanese	0
Mexican/Mexican American/Chicano	0
Other	0
South American	0
Vietnamese	0
White	7

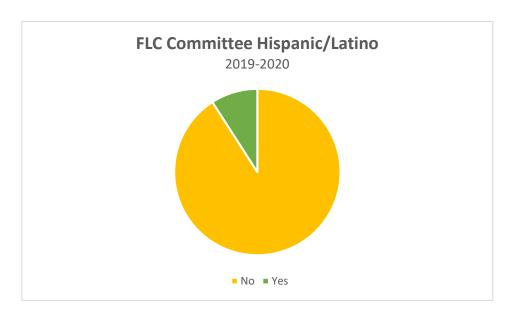
Committee Hispanic/Latino	Total
No	10
Yes	1

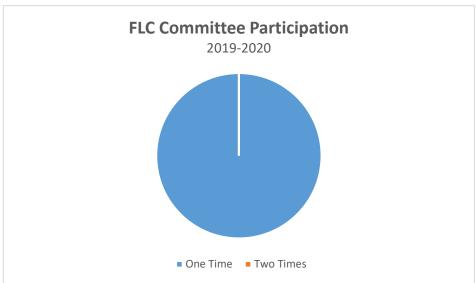
Committee Gender	Total
Male	5
Female	6

Committee Participation	Total
One Time	11
Two Times	0
Three Times	0
Four Times	0









Committee Ethnicity	Total
American Indian/Alaskan	0
Black/African American	0
Chinese	1
Declined to State	1
Filipino	0
Japanese	1
Mexican/Mexican American/Chicano	1
Other	0
South American	0
White	2

Committee Hispanic/Latino	Total
No	5
Yes	0
Declined to State	1

Committee Gender	Total
Male	3
Female	2
Declined to State	1

Committee Participation	Total
One Time	6
Two Times	0

