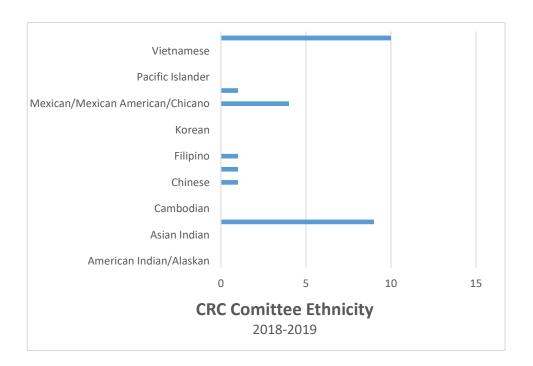
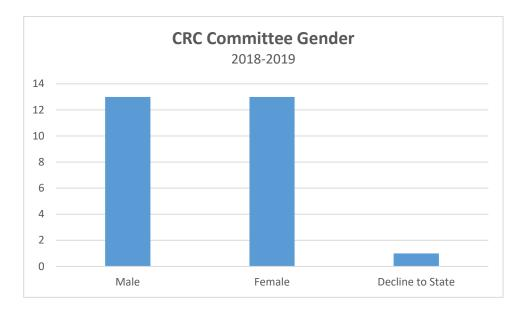
Committee Ethnicity	Total
American Indian/Alaskan	0
Asian	0
Asian Indian	0
Black/African American	9
Cambodian	0
Central American	0
Chinese	1
Declined to State	1
Filipino	1
Japanese	0
Korean	0
Laotian	0
Mexican/Mexican American/Chicano	4
Other	1
Pacific Islander	0
South American	0
Vietnamese	0
White	10

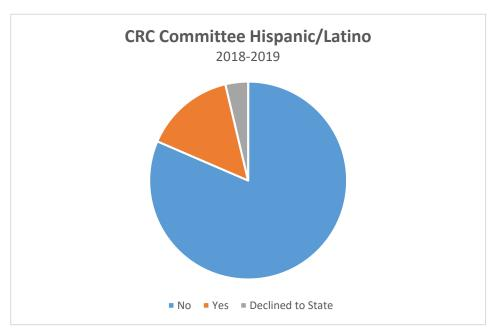
Committee Hispanic/Latino	Total
No	22
Yes	4
Declined to State	1

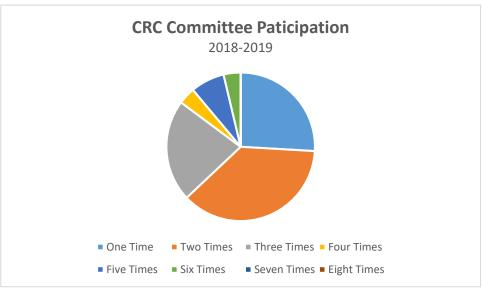
Committee Gender	Total
Male	13
Female	13
Decline to State	1

Committee Participation	Total
One Time	7
Two Times	10
Three Times	6
Four Times	1
Five Times	2
Six Times	1
Seven Times	0
Eight Times	0







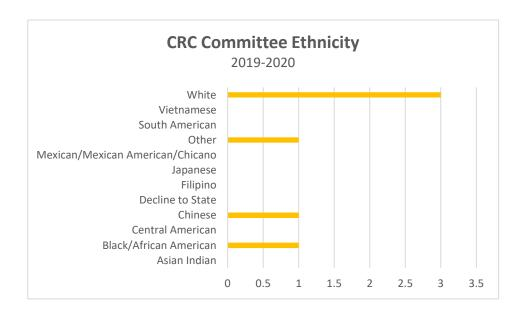


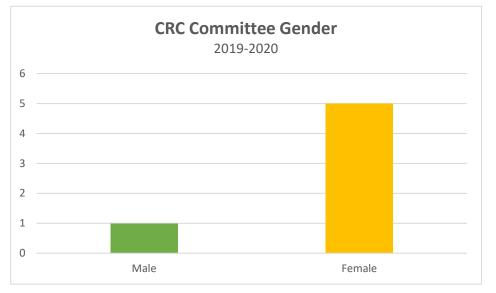
Committee Ethnicity	Total
Asian Indian	0
Black/African American	1
Central American	0
Chinese	1
Decline to State	0
Filipino	0
Japanese	0
Mexican/Mexican American/Chicano	0
Other	1
South American	0
Vietnamese	0
White	3

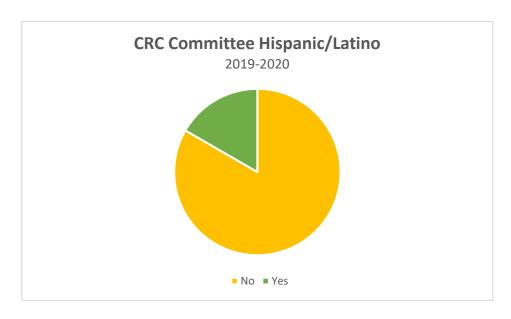
Committee Hispanic/Latino	Total
No	5
Yes	1

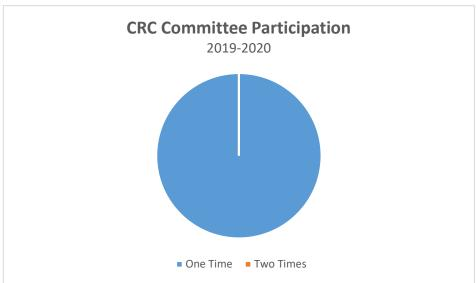
Committee Gender	Total
Male	1
Female	5

Committee Participation	Total
One Time	6
Two Times	0
Three Times	0
Four Times	0









Committee Ethnicity	Total
American Indian/Alaskan	1
Black/African American	6
Chinese	1
Declined to State	1
Filipino	1
Japanese	0
Mexican/Mexican American/Chicano	1
Other	1
South American	0
White	12

Committee Hispanic/Latino	Total
No	21
Yes	2
Declined to State	1

Committee Gender	Total
Male	14
Female	9
Declined to State	1

Committee Participation	Total
One Time	19
Two Times	5

